

LIFT COLOR



Due to printing technology actual color may differ.

CADDY

aXs2 Caddy only available with pool lift purchase and ships in Box 3



LIFTLOCK2

Locking anchor secures lift to deck



aXs2 Pool Lift

The aXs2 is a low profile pool lift that is an ideal access solution for community and hospitality swimming pools.

- 3rd party tested and verified ADA compliant
- Compact design requires minimal deck space
- 300 lb/136kg lifting capacity
- 360° rotation for transfer safety and flexibility
- Integrated armrests
- Sturdy and generous rotomolded seat
- LiftOperator[®] Intelligent Controller with 24V battery
- Full range of operation from handset and control box
- Conveniently ships in two boxes

aXs2

Part No.	Description	Shipping Class 85 2 Boxes			
310-0000	aXs2, Gray Mist				
310-0000-ST	aXs2, Slate				
310-0000-TP	aXs2, Taupe				
310-0000N	aXs2 without anchor, Gray Mist	102 lbs	55"	19"	14"
310-0000N-ST	aXs2 without anchor, Slate	46kg 36 lbs	140cm 24"	48cm 24"	36cm 27"
310-0000N-TP	aXs2 without anchor, Taupe	16kg	61cm	61cm	69cm
310-0000R*	aXs2 Round Post without anchor, Gray Mist				
310-0000R-ST*	aXs2 Round Post without anchor, Slate				
310-0000R-TP*	aXs2 Round Post without anchor, Taupe				

aXs2 with Caddy

Part #	Description	Shipping Class 85 3 Boxes			
			Length		Height
310-0000C	aXs2 with Caddy, Gray Mist				
310-0000C-ST	aXs2 with Caddy, Slate	102 lbs 46kg	55" 140cm	19" 48cm	14" 36cm
310-0000C-TP	aXs2 with Caddy, Taupe	36 lbs	24"	24"	27"
310-0000CN	aXs2 with Caddy, without anchor, Gray Mist	16kg	61cm	61cm	69cm
310-0000CN-ST	aXs2 with Caddy without anchor, Slate	50 lbs 23ka	30" 76cm	20" 51cm	57" 145cm
310-0000CN-TP	aXs2 with Caddy without anchor, Taupe	5			

Includes battery, charger, battery console cover, water resistant hand control, LiftLock2 stainless steel anchor socket with cover, footrest, armrests and seat belt assembly

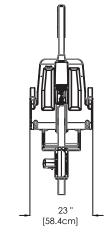
*Designed to fit in an existing round anchor with dimensions 2.38" ID x 6" deep

Parts and Accessories

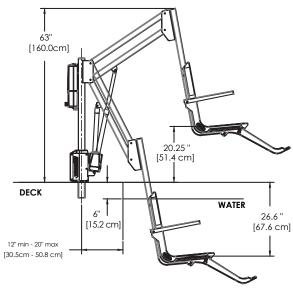
Part #	Description
1001495	LiftOperator Battery
170-3000A	Armrest Replacement (pair)
300-6600C	LiftLock2 Anchor Replacement Cap & Tool
300-6600L	LiftLock2 Anchor & Cap
900-1000	Seat Belt
900-6000	Stability Strap
910-1000S	LiftOperator Console Cover, Slate
910-1000T	LiftOperator Concole Cover Cover, Tan
970-5000T	Seat Saver Cover
AX9006	Cover, Taupe
AX9006-ST	Cover, Slate

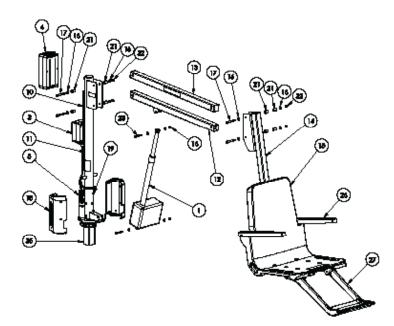


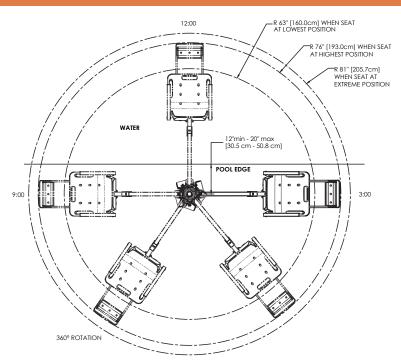




BACK VIEW







TOP VIEW- RANGE OF MOTION

Key	Part No.	Description
1	100-5000A	LA34 Actuator
2	400-7000AX	4 Button Controller
3	120-1920	Actuator Cable Assembly (not shown)
4	1001495	Battery Pack
5	1001530	Battery Charger (not shown)
6	1001600	Hand Control (not shown)
7	160-8530	Hand Control Hanger (on back of seat)
8	120-2100A	24VDC Motor
9	120-1910	Motor Cable Assembly (not shown)
10	1001498	Battery Bracket
11	310-1000A	Mast Assembly
12	310-1200A	Actuator Arm Assembly
13	310-1300A	Support Arm Assembly
14	160-9520	Seat Frame Arm
15	160-9200	Seat Assembly, 1 PC w/ Standard Footrest
16	800-0313	Washer, Flat ¾"
17	800-2027	Screw, Hex Hd - 3∕ ₈ "-16 x 3.25 L
18	800-3000A	aXs2 Motor Enclosure Assembly
19	800-0330	Screw, Self-Threading #4-20 x $1/_2$ L
20	900-1000	aXs Seat Belt Assembly (Black) (not shown)
21	800-0318	Bushing, Oilite
22	800-2000	³ / ₈ "-16 Nyloc Nut
23	800-0147	Screw, 3/8"-16 x 2.5" L
25	AX3700-1	Spindle Housing Assembly
26	170-3000A	Arm Rest Assembly (Pair)
27	160-2300A	Footrest Kit (Gray)
28	800-0304	Screw, Hex Hd - 5/16"-18 x 4.0" L
29	800-0310	Washer, Flat - 5/ ₁₆ "
30	800-0202	Acorn Nut, 5/ ₁₆ "
31	910-1000T	Console Cover (not shown)

