

Pool Access

The water provides therapeutic benefits that enhance quality of life outside the pool. We believe these benefits should be available to everyone, and offer a full line of third-party tested and verified ADA compliant pool lifts to help ensure everyone can get in and out of the pool safely.

PRODUCTS FOR EVERY POOL

S.R.Smith accessibility products range from the Mobile Aquatic Chair (MAC) to a wide range of fixed pool lifts – both anchored and portable. Our pool lifts come in a variety of styles including Hi/Lo models for facilities with in-ground pools and raised spas, as well as Extended Reach models for pools with parapet or wide gutter configurations.

THE STANDARD ON ALL ADA COMPLIANT MODELS

- 5 Year Structural Warranty
- Fully rotomolded seat with integrated armrests
- LiftOperator® Intelligent Control
- Water-resistant user hand control
- 24 volt rechargeable battery, charger & cover
- Seat belt & footrest



ONLINE ACCESS ACADEMY

Learn more about ADA swimming pool compliance and become a certified Swimming Pool Accessibility Specialist through the S.R.Smith FREE, online Access Academy. Visit poollifts.com



LiftOperator® Intelligent Control

A standard feature with all S.R.Smith pool lifts, the LiftOperator® is the most technologically advanced pool lift control on the market.

- Emergency button stops the lift mid-cycle
- Audible safety alert can signal facility personnel
- Internal memory stores usage data that can be uploaded for analysis
- PAL, PAL2, aXs2 and Splash! Series feature four directional control



Pool Access

CONTENTS

Overview	2
Pool Lifts	4
Lift Operator	15
Covers & Accessories	16
Motor Assembly	18
Lift Setback Chart	19



SELECTING THE RIGHT LIFT

It is important to take several accurate pool or spa measurements and the required setback on a standard pool deck to help with pool lift selection (see page 19). Recording these precise measurements in S.R.Smith's online Pool Lift Configurator prior to placing your order is required. This deck profile will help ensure the lift selected will function properly, and is ADA compliant.

Use the Pool Lift setback information (page 19) in conjunction with a Pool or Spa Deck Profile configurator at

srsmith.com/configurators



srsmith.com | 800.824.4387



multiLift™2

The multiLift2 with its field reversible seating design brings increased performance and flexibility to our best selling flange mount series.

- Field reversible seat with integrated armrests
- Rotomolded seat and footrest
- Powder-coated stainless steel and aluminum construction
- 350 lb/159kg lifting capacity
- Retrofit anchor jig is standard
- LiftOperator® Intelligent Controller
- California CEC Compliant
- Third-party tested and verified ADA compliant
- Made in the USA



LiftOperator Cover, Tan LiftOperator Cover, Slate Armrest Replacement (pair)

COLORS







TAUPE SLATE GRAY MIST

Due to printing technology actual color may differ.

Part #	Description	Shipping
580-0000	multiLift2, Gray Mist	
580-0000-ST	multiLift2, Slate	Box 1
580-0000-TP	multiLift2, Taupe	100 lbs 60.5"L x 24.25"W x 18.5"H
580-0000N	multiLift2 w/o anchor, Gray Mist	Box 2
580-0000N-ST	multiLift2 w/o anchor, Slate	40 lbs 24" x 24" x 30"
580-0000N-TP	multiLift2 w/o anchor, Taupe	

Includes battery, charger, battery console cover, water-resistant hand control, footrest, seat belt assembly, armrests and retrofit anchor jig.

PARTS & ACCESSORIES

• 1001495	Battery	• 900-6000	Stability Strap
• 1001601	Hand Control	• 910-1000T	LiftOperator Cover, Tan
• 300-6700A	Anchors, set of 4	• 910-1000S	LiftOperator Cover, Slat
• 300-6800A	Anchor Bolts, set of 4	• 170-3000A	Armrest Replacement (
• 300-6900	Retrofit Anchor Jig		Gray Mist
• 500-5800T	MultiLift2 Cover, Tan	• 170-3000A-TP	Armrest Replacement (pair) Taupe
• 500-5800S	MultiLift2 Cover, Slate	• 170 7000A ST	Armrest Replacement
• 900-1000	Seat Belt	- 1/0 3000A-31	(pair) Slate



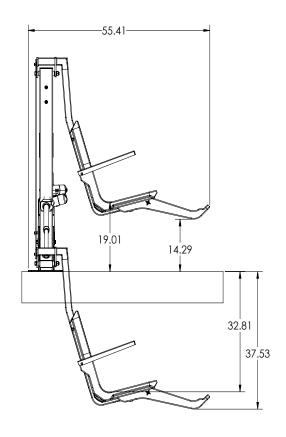
New Construction Jig with Anchors 580-5000A

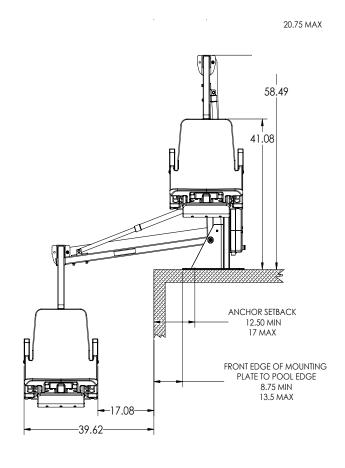
New Construction Guidelines

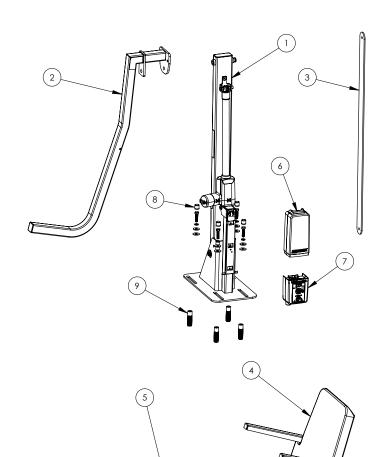
• 970-5000T Seat Saver Cover

Scenario	Pool Lift	Anchor Jig to Order
Order a Pool Lift and new construction jig at the same time	580-0000- X °	500-5000 (no anchors)
Order a new construction jig ahead of pool lift	580-0000N- X *	500-5000A (anchors included)

^{*}Replace **X** listed above with the color











aXs2 Pool Lift

The aXs2 is a low profile pool lift that is an ideal access solution for community and hospitality swimming pools.

- 3rd party tested and verified ADA compliant
- Compact design requires minimal deck space
- 300 lb/136kg lifting capacity
- 360° rotation for transfer safety and flexibility
- Integrated armrests

aXs2

- Sturdy and generous rotomolded seat
- LiftOperator® Intelligent Controller with 24V battery
- Full range of operation from handset and control box
- Conveniently ships in two boxes



LIFT COLOR









SLATE GRAY MIST

Due to printing technology actual color may differ.

CADDY



		Weight	Length	Width	Height
310-0000	aXs2, Gray Mist				
310-0000-ST	aXs2, Slate				
310-0000-TP	aXs2, Taupe	102 lbs	55"	19"	14"
310-0000N	aXs2 without anchor, Gray Mist	46kg	140cm	48cm	36cm
310-0000N-ST	aXs2 without anchor, Slate	36 lbs 16kg	24" 61cm	24" 61cm	27" 69cm
310-0000N-TP	aXs2 without anchor, Taupe	50 lbs	30"	20"	57"
310-0000R*	aXs2 Round Post without anchor, Gray Mist	23kg	76cm	51cm	145cm
310-0000R-ST*	aXs2 Round Post without anchor, Slate				
310-0000R-TP*	aXs2 Round Post without anchor, Taupe				

aXs2 with Caddy

Part #	Description	Shipping Class 85 3 Boxes			
Part #	Description				
310-0000C	aXs2 with Caddy, Gray Mist				
310-0000C-ST	aXs2 with Caddy, Slate	102 lbs 46kg	55" 140cm	19" 48cm	14" 36cm
310-0000C-TP	aXs2 with Caddy, Taupe	36 lbs	24"	24"	27"
310-0000CN	aXs2 with Caddy, without anchor, Gray Mist	16kg	61cm	61cm	69cm
310-0000CN-ST	aXs2 with Caddy without anchor, Slate	50 lbs 23ka	30" 76cm	20" 51cm	57" 145cm
310-0000CN-TP	aXs2 with Caddy without anchor, Taupe	3			

Includes battery, charger, battery console cover, water resistant hand control, LiftLock2 stainless steel anchor socket with cover, footrest, armrests and seat belt assembly

LIFTLOCK2

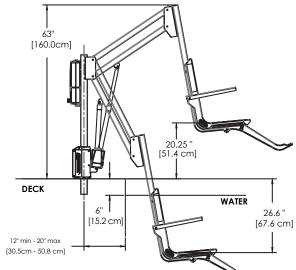
Locking anchor secures lift to deck



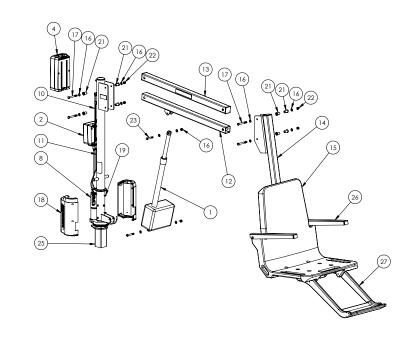
PARTS & ACCESSORIES

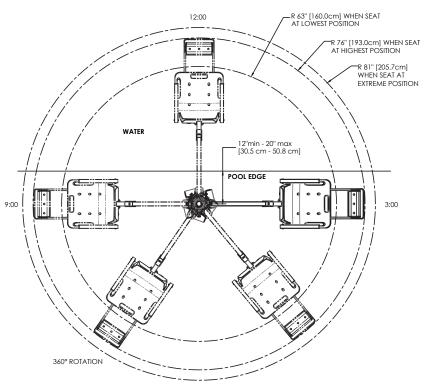
LiftOperator Battery
Stability Strap
Seat Belt
Seat Saver Cover
LiftLock2 Anchor Replacement Cap
Armrest Replacement (pair)
Cover
Hand Control






SIDE VIEW





Key	Part No.	Description
1	100-5000A	LA34 Actuator
2	400-7000AX	4 Button Controller
3	120-1920	Actuator Cable Assembly (not shown)
4	1001495	Battery Pack
5	1001530	Battery Charger (not shown)
6	1001600	Hand Control (not shown)
7	160-8530	Hand Control Hanger (on back of seat)
8	120-2100A	24VDC Motor
9	120-1910	Motor Cable Assembly (not shown)
10	1001498	Battery Bracket
11	310-1000A	Mast Assembly
12	310-1200A	Actuator Arm Assembly
13	310-1300A	Support Arm Assembly
14	160-9520	Seat Frame Arm
15	160-9200	Seat Assembly, 1 PC w/ Standard Footrest
16	800-0313	Washer, Flat 3/8"
17	800-2027	Screw, Hex Hd - $\frac{3}{8}$ "-16 x 3.25 L
18	800-3000A	aXs2 Motor Enclosure Assembly
19	800-0330	Screw, Self-Threading #4-20 x $^{1}\!/_{2}$ L
20	900-1000	aXs Seat Belt Assembly (Black) (not shown)
21	800-0318	Bushing, Oilite
22	800-2000	³/ ₈ "-16 Nyloc Nut
23	800-0147	Screw, ³ / ₈ "-16 x 2.5" L
25	AX3700-1	Spindle Housing Assembly
26	170-3000A	Arm Rest Assembly (Pair)
27	160-2300A	Footrest Kit (Gray)
28	800-0304	Screw, Hex Hd - $\frac{5}{16}$ "-18 x 4.0" L
29	800-0310	Washer, Flat - 5/ ₁₆ "
30	800-0202	Acorn Nut, 5/16"
31	910-1000T	Console Cover (not shown)

^{*}Designed to fit in an existing round anchor with dimensions 2.38" ID x 6" deep



PAL2

The fixed portable PAL2 pool lift features a sleek, modern design and attractive matte finish. It comes standard with our Secure-It Kit which allows the lift to be fixed to the deck.

- Third-party tested and verified ADA compliant
- Integrated armrests
- State of California compliant
- 300 lb/136kg lifting capacity
- Easy to move by one person
- LiftOperator® Intelligent Controller
- 240° rotation helps ensure safe transfer
- Powder-coated stainless steel and aluminum construction

LIFT COLOR



GRAY MIST

Due to printing technology actual color may differ.

PAL2 VARIATION

 Hi/Lo - A variation of the PAL2 useful for facilities that have both in-ground pools and raised spas.

SECURE-IT KIT



200-1090A

Part No.	Description	Shipping Class 85			
Fait No.	Description	Weight	Length	Width	Height
202-0000	PAL2	1,200 lbs	40"	48"	60"
252-0000	PAL2 Hi/Lo	544 kg	102cm	122cm	152cm

Includes battery, charger, battery console cover, water-resistant hand control, footrest, seatbelt assembly, armrests, and Secure-It Kit

PARTS & ACCESSORIES

• 1001495	Battery
• 900-6000	Stability Strap
• 920-5000T	Cover

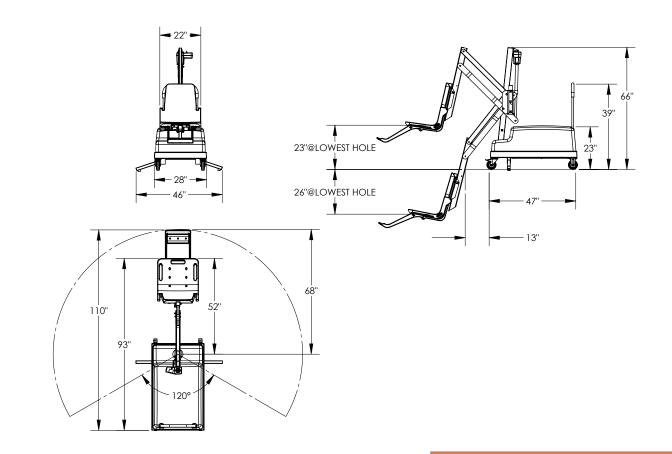
• 500-1000 Spineboard Attachment • 200-1090A PAL2 Secure-It Kit (standard)

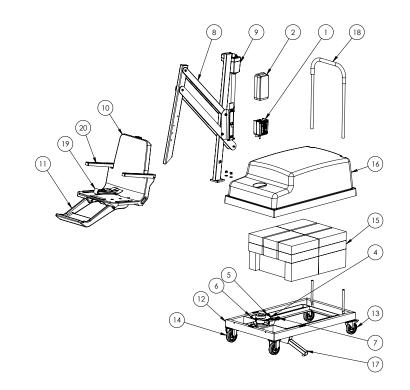
• 970-5000T Seat Saver Cover

• 900-1000 Seat Belt

• 170-3000A Armrest Replacement (pair)

• 1001600 Hand Control





Key	Part No.	Description
1	400-7000	4 Button Control
2	1001495	Battery Pack
3	1001530	Battery Charger (Not Shown)
4	120-1100	24V Motor
5	800-5065	Small Gear
6	130-1000	Hub Assembly
7	120-1000	Motor Mount Assembly
8	152-1100A	Gray, Mast Assembly
9	100-5000A	LA34 Actuator
10	160-8000A	Gray, Seat Assembly
11	160-2700A	Gray, Foot Rest w/Hardware
12	202-2000	PAL2 Main Frame Assembly
13	200-2000	Rigid Caster
14	200-3000	Swivel Caster
15	220-3100	Concrete Block, PAL2
16	202-6000	PAL2 Housing Assembly
17	200-4100	Stabilizer Assembly
18	202-7000	Gray, PAL2 Handle
19	900-1000	Seat Belt Assembly
20	170-3000A	Gray, Armrest (Pair)
21	910-1000T	Console Cover (not shown)



LIFT COLOR



GRAY MIST

Due to printing technology actual color may differ.

SPLASH! VARIATIONS

- Hi/Lo Useful for facilities that have both in-ground pools and raised spas
- Spa Designed for raised spas
- Extended Reach For use on pools with unusual gutter configurations requiring a longer reach
- ER Hi/Lo For facilities that have both in-ground pools and raised spas, requiring a longer reach than the Splash Hi/Lo

Splash![™] Series

This fixed lifting system is designed for swimming facilities seeking to provide user-friendly access to their swimming pools.

- Third-party tested and verified ADA compliant
- Integrated armrests
- State of California compliant
- 400 lb/181.5 kg lifting capacity*
- LiftOperator® Intelligent Controller
- 344° rotation helps ensure a safe transfer area
- Powder-coated stainless steel and aluminum construction
- * Lifting capacity of Extended Reach models are 300 lb/136 kg $\,$

Part No.	Description		Shipping Class 85			
Part No.	Description	Weight	Length	Width	Height	
300-0000	Splash!					
350-0000	Splash! Hi/Lo					
375-0000	Splash! Spa	280 lbs	40"	48"	60"	
300-3000	Splash! 300°	127kg	102cm	122cm	152cm	
350-3000	Splash! 300 Hi/Lo*					
375-3000	Splash! 300 Spa*					
370-0000	Splash! Extended Reach**	335 lbs 152kg	40" 102cm	48" 122cm	78" 198cm	
385-0000	000 Splash! ER Hi/Lo"		40" 102cm	48" 122cm	88" 224cm	
390-0000	Splash! Package includes mast cover and caddy	275 lbs 125kg	40" 102cm	48" 122cm	78" 198cm	
390-2000	Splash! ER Package includes mast cover and caddy	390 lbs 177kg	40" 102cm	48" 122cm	78" 198cm	

Includes battery, charger, battery console cover, water resistant hand control, stainless steel anchor socket with cover, footrest, seat belt assembly and armrests.

To order without an anchor add an N to end of part number $\,$

- \ast Splash! 300 offers easier core drilling installation and no additional footings required on a standard 4" reinforced deck
- ** Lifting capacity of Extended Reach models are 300 lb/136 kg

PARTS & ACCESSORIES

• 100149	95	Bat	tery
		_	

• 400-0000 Caddy

• 500-1000 Spineboard Attachment

• 900-6000 Stability Strap

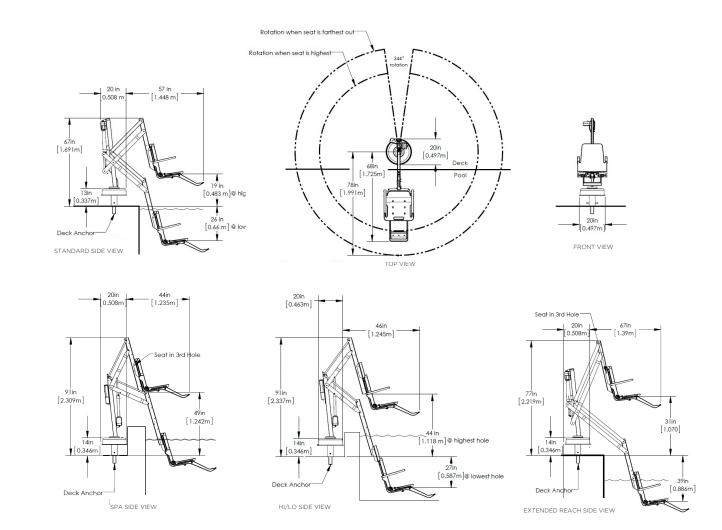
• 920-5000T Cover

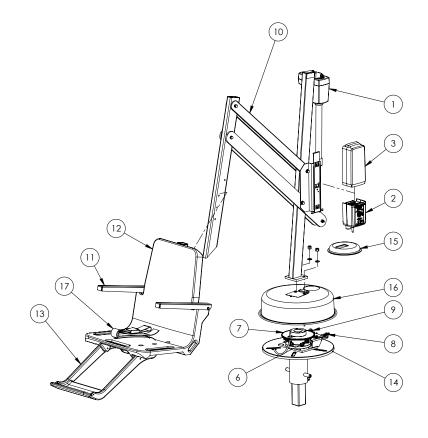
• 970-5000T Seat Saver Cover

• 900-1000 Seat Belt

• 170-3000A Armrest Replacement (pair)

• 1001600 Hand Control





Key	Part No.	Description
1	100-5000A	LA34 Actuator
2	400-7000	4 Button Control Unit
3	1001495	Battery Pack
4	1001530	Battery Charger (not shown)
5	1001600	Hand Control (not shown)
6	120-1100	24V Motor
7	135-1000	Hub Assembly
8	120-1000	Motor Mount Assembly
9	800-5065	Small Gear
10	150-1100A	Mast Assembly
11	150-1400A	Seat Arm
12	160-8000A	Seat Assembly
13	160-2300A	Foot Rest
14	300-1100-G	Splash! Base Assembly
15	300-5200A	Mast Collar
16	300-5000A	Splash! Housing
17	900-1000	Seat Belt
18	910-1000T	Console Cover (not shown)



LIFT COLOR



Due to printing technology actual color may differ.

SECURE-IT KIT



SPLASH! ROUND POST ANCHOR ADAPTER

Model No	Anchor Size
300-6210	2 3/8"
300-6220	2 1/2"
300-6230	2 ⁹ /16"

Splash! Round Post

This fixed anchored lifting system can be installed in an existing round anchor.

- 3rd party tested and verified ADA compliant
- Integrated armrests
- State of California compliant
- 300 lb/159kg lifting capacity
- Easily removable from stainless steel deck anchor
- Secure-It Kit[™] keeps the lift from rotating in the anchor socket
- LiftOperator® Intelligent Controller
- True operational redundancy lift can be operated from the control box and the handset
- 344° rotation ensures a safe transfer area
- Made from powder-coated stainless steel and aluminum
- Adapters available.

For additional anchor sizes - see table to the lower left

Part No.	Description	:			
Fart No.	Description	Weight	Length	Width	Height
300-0000R	Splash! ER Hi/Lo	280 lbs 127kg	48" 122cm	40" 102cm	60" 152cm
390-0000R	Splash! Round Post Package*	390 lbs 177kg	48" 122cm	40" 102cm	78" 198cm

Includes battery, charger, battery console cover, water resistant hand control, footrest, seat belt assembly, armrests and Secure-it-Kit.

* Package includes mast cover and caddy

PARTS & ACCESSORIES

•	1001495	Battery
•	1001495	Battery

• 400-0000 Caddy

• 500-1000 Spineboard Attachment

• 900-6000 Stability Strap

• 920-5000T Cover

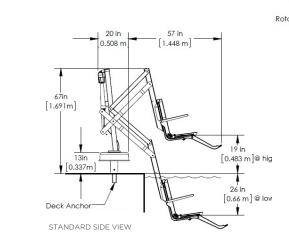
• 970-5000T Seat Saver Cover

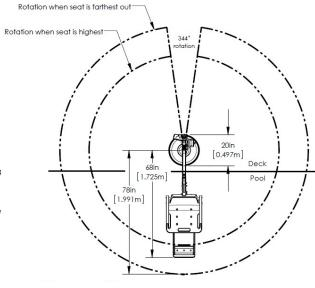
• 900-1000 Seat Belt

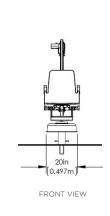
• 170-3000A Armrest Replacement (pair)

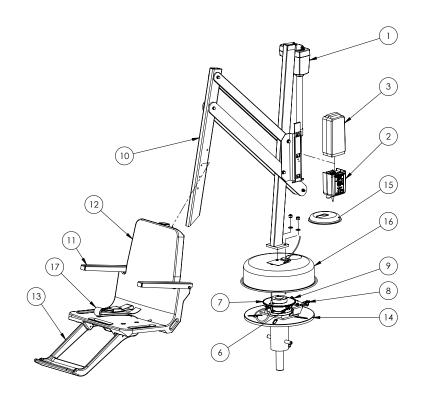
• 1001600 Hand Control











Key	Part No.	Description
1	100-5000A	LA34 Actuator
2	400-7000	4 Button Control Unit
3	1001495	Battery Pack
4	1001530	Battery Charger (not shown)
5	1001600	Hand Control (not shown)
6	120-1100	24V Motor
7	135-1000	Hub Assembly
8	120-1000	Motor Mount Assembly
9	800-5065	Small Gear
10	150-1100A	Mast Assembly
11	150-1400A	Seat Arm
12	160-8000A	Seat Assembly
13	160-2300A	Foot Rest
14	300-1100-G	Splash! Base Assembly
15	300-5200A	Mast Collar
16	300-5000A	Splash! Housing
17	900-1000	Seat Belt
18	910-1000T	Console Cover (not shown)

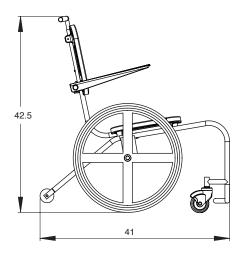


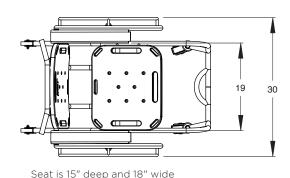
Mobile Aquatic Chair (MAC)

Mobile Aquatic Chairs (MAC) are essential for facilities utilizing a ramp, zero-depth entry or movable floor. The MAC is built specifically for use in aquatic environments, and with proper maintenance will look great for years to come.

- Rear stabilizing wheels provide increased stability when the chair is in the water
- Unibody frame construction for increased durability
- Arm rests flip up for easy transfer on and off the chair
- Powder-coated stainless steel frame resists corrosion
- 18" (46 cm) sturdy, rotomolded plastic seat provides safe transfer support
- 300 lb/136kg weight capacity

Part No.	Description	5			
Part No.	Description	Weight	Weight Length Wid		
AC0000	MAC (Mobile Aquatic Chair)	100 lbs 45kg	43" 109cm	25" 64cm	22" 56cm





LiftOperator® Intelligent Control

A standard feature with all S.R.Smith ADA compliant pool lifts, the LiftOperator is the most technologically advanced pool lift control on the market.

- Emergency stop button sounds an audible alarm and can stop the lift
- Bright LED color-coded indicator shows battery life
- Service notification light meets ADA guidelines for scheduled maintenance, promoting regular service checks (based on 3-4 months average usage)
- USB port transfers usage data to a USB memory stick for review on PC

Part No.	Description	Shipping			
raicito.	Description	Weight	Length	Width	Height
400-7000-BC*	CEC LiftOperator, 4-Button				
400-7000	4-Button Control Box*				
400-7000AX	aXs2 4-Button Control Box	5 lbs	16"	5"	5"
400-7000AX-BC	aXs2 4-Button Control Box	2.5kg	40.6cm	12.7cm	12.7cm
400-7001	2-Button Replacement Kit				
400-7001-BC	2-Button Replacement Kit BC Version				

^{*4-}Button control for PAL2, Splash! and aXs2 lifts

Battery Level Indicator Control Box Emergency Stop Button





COMPONENTS, ACCESSORIES & UPGRADE KITS

Part No.	Description
1001495-BC*	CEC 24-Volt Battery (2018 California & Oregon compliant)
1001530	Standard Battery Charger
1001530-BC*	CEC Battery Charger (2018 California & Oregon compliant, BC Marked)
1001540	2-Button Control Assembly Kit (multiLift)
1001550	4-Button LiftOperator Upgrade (LINAK to LiftOperator)
1001550-BC	CEC 4-Button LiftOperator Upgrade (LINAK to LiftOperator) BC, Oregon and California Compliant
910-1000	LiftOperator Cover, tan

*As of 1/02/2018, all new pool lift orders into California feature LiftOperators with California Energy Commission (CEC) compliant battery charging systems. The 2018 CEC compliant LiftOperator control boxes, batteries and charging systems are not compatible with the standard LiftOperator units. Customers in California will be required to provide the serial number of their pool lift when ordering replacement LiftOperator components. For more information, please visit srsmith.com/CEC2018.

On 6/13/2018 all new lifts shipping to Oregon were BC compliant. Any lift operator components that are ordered shipping to Oregon are also placed on hold and need serial numbers off pool lift to release.

Effective 1/1/2022, to be compliant in Oregon and California, all pre-exsisting lifts with Linak battery systems will be required to up-grade to the lift operator BC system. Contact Customer Service for more info at 800.824.4387.

Upgrade Kits — from LINAK to LiftOperator; Upgrade Kit includes: Mounting Plate, Lock, Battery, Charger and LiftOperator Control Unit. Hand Control sold separately

Pool Lift Covers & Accessories

Protect your investment with all-weather covers. Also available is a Seat Saver cover, which may provide a visual deterrent from unauthorized use.





500-5800T

500-5800S

920-5000T

970-5100T

970-5000T

940-1100T

AX9006

PAL2







Seat Saver 970-5000T

Splash! Mast

940-1100T

*To order together use 970-5100T



LiftOperator® **Control Box Cover** Protective cover fits all S.R.Smith lift control boxes.

910-1000T - Taupe 910-1000S - Slate

BATTERY

All pool lifts are powered by a 24 volt, rechargeable battery, which should be left on the charger when not in use.

1001495 1001495-BC



As of 1/2/2018, all new pool lift orders into California feature LiftOperators with California Energy Commission (CEC) compliant battery charging systems. The 2018 CEC compliant LiftOperator control boxes, batteries and charging systems are not compatible with the standard LiftOperator units. Customers in California will be required to provide the serial number of their pool lift when ordering replacement LiftOperator

On 6/13/2018 all new lifts shipping to Oregon were BC compliant. Any lift operator components that are ordered shipping to Oregon are also placed on hold and need serial numbers off pool lift to release.

Effective 1/1/2022, to be compliant in Oregon and California, all pre-exsisting lifts with Linak battery systems will be required to up-grade to the lift operator BC system. Contact Customer Service for more info at 800.824.4387

ACCESSORIES FOR ORIGINAL POOL LIFT MODELS*

(prior to fully rotomolded seat models introduced in 2016)

Seat Saver Cover (Blue)	970-0000
Splash! Seat Saver/Mast Cover (Blue)	970-1100
multiLift Folding Seat Cover	970-5000T
Stability Vest	900-2000
Seat Pad	900-4000
Optional Flip-up Armrests	
PAL, Splash!, multiLift, ML300	170-1000
aXs, PAL2	170-2320
aXs, PAL2	170-2320

^{*} These products are only compatible with the older seat style.



STABILITY STRAP

Designed to secure individuals with limited independent upper body or trunk stability. 900-6000



SPINE BOARD ATTACHMENT

caddy not

Supports any standard spine board (not included). Not available with aXs2. 500-1000





POOL LIFT SIGNS

9" x 12" metal sign

Pool Lift Available 900-5000 Warning Sign 900-5100A



CADDIES

Facilitates handling and transporting a Splash! or aXs2 lift (aXs2 caddy not sold separately). Splash! 400-0000

aXs2 310-0000C or 310-0000CN



LIFTLOCK2 ANCHOR

Locking square deck anchor for Splash! and aXs2 models ensures a smoother ride, and meets the ADA "fixed" pool lift requirement.

Anchor 300-6600L Replacement Cap 300-6600C





for multiLift2 and ML300 2-Button Control 1001540 for multiLift

4-Button Control 1001600 for PAL2. Splash! and aXs2



200-1090A



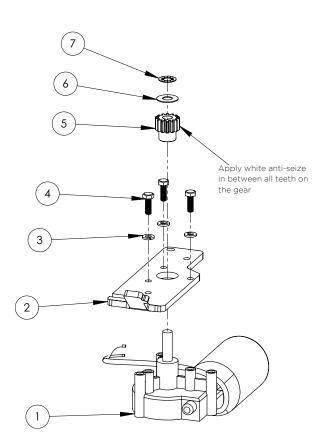
300-1090A

SECURE-IT KITS

Quickly and easily secures pool lift to the deck per the ADA "fixed" pool lift requirement.

- PAL2 kit offers the flexibility of being easily removed from the deck.
- Splash! kit is for use with the Splash Round Post only, and prevents the lift from rotating in the anchor socket.

PAL2 Secure-It Kit 200-1090A Splash! Round Post 300-1090A Secure-It Kit



PAL2, and Splash! Motor Assembly

Key	Part No.	Description
1	120-1000	Motor Assembly, Complete (includes items 1 - 7)
2	120-1100	24V Motor Assembly
3	120-1200	Motor Plate
4	5-149	1/4" Lock Washer S/S
5	800-2025	6mm x 1 x 20mm Long Cap Screw
6	800-5065	Small Spur Gear, Plated
7	05-32-111	3/8" Nylon Washer

aXs2 Motor Assembly

aXs2 Motor Assembly 120-2100A (Includes all parts below)

	Key	Part No.	Description
3	1	120-2100	Motor Gearhead - 1:936 52mm Dia.
<u></u>	2	800-0319	Retaining Ring, 12mm x 1.0 thk
	3	800-0320	Shaft Key, 1/8 x 1/8 x .50L
	4	800-0325	Shim, .473 ID Dia x .616 OD Dia x .016 T
	5	800-5068-1	Gear Pinion - 1.000 PD, 12 T, .75 FW, 20° PA
	6	120-1910	Cable Assembly, Motor Power



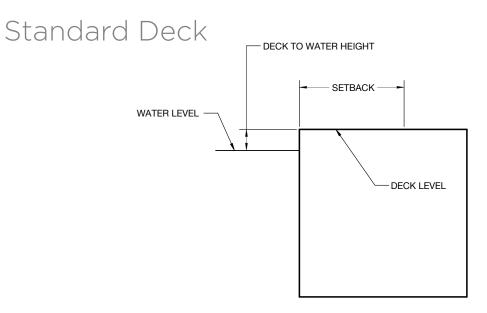
Access S.R.Smith's comprehensive library of pool lift troubleshooting videos under Help & Support at srsmith.com

Pool Lift Setback Chart

The chart below is provided to help determine the required setback for the various lifts on a standard pool deck. This information is in conjunction with the Pool and Spa Lift Deck Profile sheets that you can find online at **srsmith.com/configurators** and allows for quick determination of the pool lift that will work for your application.

	Deck To Water Level	0"	2"	4"	6"	8"	10"	12"
SETBACK RANGE	PAL2	16" - 24"	16" - 24"	16" - 22"	16" - 18"	16" - 18"	16"	16"
	Splash!*/Splash! 300	16" - 29"	16" - 28"	16" - 26"	16" - 26"	16" - 24"	16" - 24"	16" - 20"
	Splash!/Splash! 300 Hi-Lo*	16" - 34"	16" - 32"	16" - 30"	16" - 28"	16" - 26"	16" - 26"	16" - 22"
	Splash! ER*	16" - 46"	16" - 44"	16" - 44"	16" - 44"	16" - 42"	16" - 40"	16" - 38"
	Splash! ER Hi-Lo*	16" - 50"	16" - 49"	16" - 49"	16" - 49"	16" - 48"	16" - 47"	16" - 47"
	aXs2*	12" - 31"	12" - 29"	12" - 26"	12" - 24"	12" - 20"	N/A	N/A
	multiLift2	12.5"-17"	12.5"-17"	12.5"-17"	12.5"-17"	12.5"	N/A	N/A

^{*}Set-back from pool wall or end of bullnose (bullnose coping) to center of anchor



Summary of ADA Requirements

- Water depth at point of lift entry is no more than 48"
- When over the deck, the center line of seat is at least 16" from the edge of pool
- There is a 36" x 48" area of clear deck space on the side of the seat opposite the pool
- Seat surface is 16-19" from deck when in ready position.
- In the loading area, the slope of the deck is no greater than 1:48
- Seat is at least 16" wide

- There are footrests that move with the seat
- Armrests (optional) are removable or fold clear of the seat to allow user to easily load the lift
- The lift is user operable from both the deck and water
- The seat submerges at least 18" into the water
- Lift capacity is at least 300 lbs/136kg



Pool **Better**™

